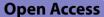
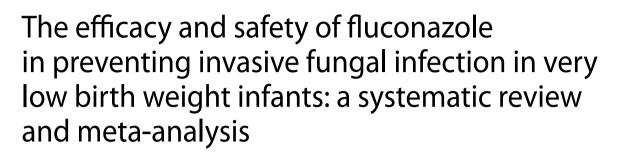
# REVIEW

Italian Journal of Pediatrics





Check for updates

Jinghong Xie<sup>1</sup>, Jiayue Zeng<sup>2</sup> and Shouyan Zheng<sup>1\*</sup>

# Abstract

This meta-analysis aimed to assess the efficacy and safety of fluconazole for the prevention of invasive fungal infections (IFI) in very low birth weight infants (VLBWI) and to provide a basis for the clinical use. A detailed search of Pubmed, Embase, Cochrane Library and other databases was performed to carefully screen eligible randomized controlled clinical studies to assess the safety and efficacy of fluconazole in very low birth weight infants in terms of the incidence of invasive fungal infections, fungal colonization rate, and mortality. Our research indicated that the application of fluconazole did not result in intolerable adverse reactions in patients. Fluconazole is effective in preventing invasive fungal infections in very low birth weight infants without serious adverse effects. The dose and frequency of fluconazole in very low birth weight infants still needs to be evaluated in consequent studies.

Keywords Fluconazole, Fungal infection, Very low birth weight infants, Efficacy, Adverse reaction

# Introduction

Invasive fungal infection (IFI) refers to diseases in which fungi invade the human body, and even cause disseminated infections, leading to inflammatory reactions and tissue damage [1]. In recent years, with the increase of high-risk children in neonatal intensive care units (NICU), the widespread use of broad-spectrum antibiotics, the increase of various invasive procedures, and the application of advanced life support systems, IFI has become the main cause of infections in premature infants in NICU. At present, neonatal fungal infection is mainly

\*Correspondence:

Shouyan Zheng

swift911@126.com

<sup>1</sup>Department of Pediatrics, Southwest Hospital of Army Medical

University, Chongqing, China

<sup>2</sup>Department of Gastroenterology, the Affiliated Hospital of Southwest Medical University, Luzhou, Sichuan, China



not induce any discomfort symptoms, but *Candida* invasion seriously endangers the life safety of very low birth weight infants. The lighter the birth weight of newborns, the higher the incidence of IFI and the higher the mortality rate. In very low birth weight infants (VLBWI), the incidence of IFI is between 1% and 7.5%, and the mortality rate is as high as 19.3% [3]. The mortality rate of newborns with fungal infection is much higher than that of other newborns [4]. Among surviving children, about 60% are left with varying degrees of neurological sequelae. Clinical manifestations of neonatal fungal infection lack specificity, early diagnosis is difficult, and the mortality rate is high [5].

caused by *Candida* [2]. *Candida* in normal people will

Therefore, in order to prevent the occurrence of invasive fungal infections in neonates, increasing research has been devoted to finding an effective treatment option. Fluconazole is widely used to treat various types

© The Author(s) 2023. **Open Access** This article is licensed under a Creative Commons Attribution 4.0 International License, which permits use, sharing, adaptation, distribution and reproduction in any medium or format, as long as you give appropriate credit to the original author(s) and the source, provide a link to the Creative Commons licence, and indicate if changes were made. The images or other third party material in this article are included in the article's Creative Commons licence, unless indicated otherwise in a credit line to the material. If material is not included in the article's Creative Commons licence, unless indicated otherwise in a credit line to the material. If material is not included in the article's Creative Commons licence and your intended use is not permitted by statutory regulation or exceeds the permitted use, you will need to obtain permission directly from the copyright holder. To view a copy of this licence, visit http://creativecommons.org/licenses/by/4.0/. The Creative Commons Public Domain Dedication waiver (http://creativecommons.org/publicdomain/zero/1.0/) applies to the data made available in this article, unless otherwise stated in a credit line to the data.

of fungal infections, and several studies have compared the therapeutic effects of fluconazole in preventing invasive fungal infections caused by various *Candida* species (i.e., *Candida* albicans and other fungi), and the results have shown that it can reduce fungal colonization in different parts of the human body, such as the digestive tract, respiratory tract, and skin [4, 6]. These studies suggest that fluconazole may be an effective drug to control fungal infections in very low birth weight infants.

In recent years, some scholars have carried out systematic reviews on fluconazole in the prevention of IFI in very low birth weight infants [3]. However, most of these systematic reviews included small sample sizes, and were heterogeneous with few outcome measures, making it difficult to comprehensively illustrate the efficacy and safety of fluconazole in preventing IFI. In this study, we systematically searched the databases for clinical randomized controlled trials (RCT) on fluconazole in the prevention of invasive fungal infections in very low birth weight infants to comprehensively evaluate its efficacy and safety and provide a basis for subsequent related treatments.

## **Materials and methods**

#### Strategy of literature search

According to the Preferred Reporting Items for Systematic Reviews and Meta-Analyses Guideline recommended by PRISMA, we examined all data from references using RCT for fluconazole prophylactic effect in VLBWI or preterm infants. We searched PubMed, MEDLINE, EMBASE, SCOPUS, Cochrane Library and other databases on October 2022. The primary search MeSH terms were as following: ((("Premature Infant" [Mesh]) OR "Very Low Birth Weight" [Mesh]) AND "fluconazole" [Mesh]) AND "fungal infection" [Mesh]. We also searched for some other related articles manually, ensuring thorough search.

#### Inclusion and exclusion criteria

All articles included in this study should meet the following criteria: (i) Randomized controlled trials published in English; (ii) Study subjects were very low birth weight infant (<1500 g); (iii) Intervention was oral/intravenous fluconazole prophylaxis; (iiii) Study presented primary outcomes and adverse events. Meanwhile, we excluded the following studies: (i) the types of study were medical record report, review or basic research; (ii) the study applied other antifungal agents instead of fluconazole; (iii) Study sample size less than 10 patients.

## Literature screening and data extraction

Two investigators independently performed literature screening according to the screening criteria, first read the article title and abstract to exclude articles that clearly did not meet the inclusion criteria, and further read the full text. For articles with incomplete information, those who could not obtain complete data after contacting the authors were not included in this study. When the opinions of the two investigators were not uniform, a third investigator was invited to join the discussion and finally reach a consensus. Literature screening process and results are shown in Fig. 1. After completing the literature screening, the investigators performed data extraction on the articles that met the inclusion criteria, including the following items: author, publication year, study type, number of patients in the experimental and control groups, fluconazole dose and mode of administration, incidence of invasive fungal infections, and incidence of drug-resistant bacteria and other outcome measures.

# **Quality Assessment**

The quality of included studies was evaluated using the criteria provided by the Cochrane Handbook of Systematic Reviewers in terms of the following: randomization method, allocation scheme, blinding, reporting of loss to follow-up, selection bias, and other biases. If all criteria are low risk, its quality is the highest; if one or more types of risk are unknown, its quality is moderate; if one or more types of high risk, its quality is low.

#### Statistical analysis

Meta-analysis was performed using Review Manager 5.3 software.  $I^2$  test was used for heterogeneity analysis among the included study results. When  $I^2 \leq 50\%$  and  $p \ge 0.1$  indicated no significant heterogeneity among the studies, fixed effect model was used for analysis; when  $I^2 > 50\%$  and p < 0.1 indicated significant heterogeneity among the studies, the source of heterogeneity was further analyzed. After excluding the effect of significant clinical heterogeneity, random effect model was used for analysis. Relative risk (RR) was used as the effect index for enumeration data, standardized mean difference (SMD) was used as the effect index for measurement data, and p < 0.05 was considered statistically significant. Each effect size gave its point estimate and 95% confidence interval (CI). The significance level was set at *p*<0.05.

# Results

#### Study characteristics and quality

According to the screening process shown in Fig. 1, a total of 1,045 articles were initially retrieved, and 9 articles were finally obtained after screening for inclusion in the study. A total of 1,635 VLBWI were included, 881 in the experimental group and 754 in the control group. Main characteristics of eligible studies are shown in Table 1. According to the criteria discussed previously, all

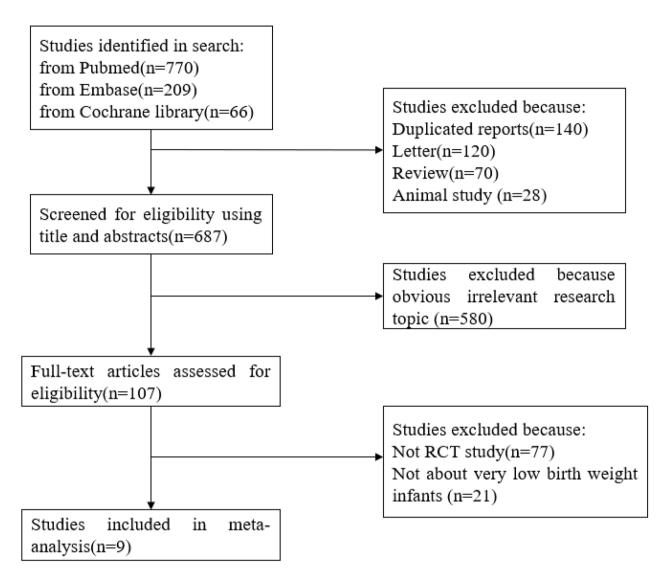


Fig. 1 PRISMA flow chart of literature search process and study selection

the included trials were deemed to show a low risk of bias (Figs. 2 and 3).

## Incidence of IFI

A total of 8 studies observed the effect of prophylactic fluconazole on the incidence rate of IFI. The incidence rate of IFI in the experimental group and the control group was 6.7% (56/835) and 21.3% (151/707), respectively. The incidence rate of IFI in the experimental group was significantly lower than that in the control group (RR=0.37; 95% CI: 0.21~0.65, P=0.0006). The forest plot of meta-analysis is shown in Fig. 4.

## **Fungal colonization rate**

A total of 5 studies observed the effect of prophylactic fluconazole on the rate of fungal colonization, including colonization of the digestive tract, endotracheal tube or nasopharynx, and skin. The fungal colonization rate was 12.5% (59/472) in the experimental group and 42.9% (151/707) in the placebo group. The fungal colonization rate in the experimental group was significantly lower than that in the control group (RR=0.32; 95% CI: 0.24~0.41, P<0.00001). Forest plot is presented in Fig. 5.

#### In-Hospital mortality

A total of 9 studies observed the mortality of hospitalized children. The in-hospital mortality of the experimental group and the placebo control group was 15.7% (138/878) and 22.7% (172/757), respectively. The inhospital mortality of the experimental group was significantly lower than that of the control group (RR=0.75; 95% CI: 0.61~0.91, P=0.004). Forest plot is presented in Fig. 6.

Authors	Year	Patients (control/ experimental)	Birth weight (control/ experimental, g)	Dose of fluconazole	Administration of therapy	Out- comes
Kicklighter et al. [7]	2001	50/53	919±239/992±258	6 mg/kg, every third day for 1 week then daily	Intravenous injection	a,b,c,
Kaufman et al. [8]	2001	50/50	744±157/717±150	3 mg/kg, every third day for two weeks; every 48 h for 2 weeks and then daily	Intravenous injection	a,b,c,
Parikh et al. [9]	2007	60/60	1280±199/1210±241	6 mg/kg, every 72 h till day 7 and subse- quently every 24 h	Intravenous injection	a,b
Aydemir et al. [10]	2011	91/93	1102±238/1127±215	3 mg/kg, every third day	Intravenous injection	a,b,c,d
Manzoni et al. [11]	2007	106/216	1120±270/1060±245	112 patients received 6 mg/kg, 104 patients received 3 mg/kg, every third day for two weeks, then every 48 h	Intravenous injection	a,b,c,d
Aghai et al. [12]	2006	137/140	681±169/749±133	3 mg/kg, every 72 h for 2 weeks; every 48 h 2 weeks and daily 2 weeks	Intravenous injection	a,c
Benjamin et al. [13]	2014	173/188	640(573–700)/653(570– 700)	6 mg/kg, twice weekly	Intravenous injection	a,c
Jannatdoust et al. [14]	2015	50/43	976±203/969±163	3 mg/kg, every 72 h till day 7 and subse- quently every 24 h	Intravenous injection	С
Kirpal et al. [15]	2016	37/38	1220±130/1250±360	6 mg/kg, every 72 h till day 7 and subse- quently every 24 h	Intravenous injection	a,c,d

#### Table 1 Characteristics of included studies

a: Incidence of IFI; b: Fungal colonization rate; c: In-hospital mortality; d: Fungal infection-related mortality

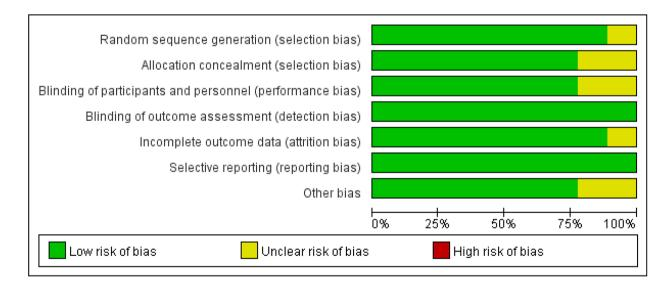


Fig. 2 Risk of bias graph

# Fungal infection-related mortality

# A total of 3 studies investigated the mortality related to fungal infection. The mortality related to fungal infection in the experimental group and placebo group was 0.6% (2/347) and 5.1% (12/234), respectively. The mortality related to fungal infection in the experimental group was significantly lower than that in the control group (RR=0.17; 95% CI: 0.05–0.64, P=0.009). The forest plot is shown in Fig. 7.

#### Adverse reactions

Some complications occurred in both the experimental group and the control group, such as abnormal liver function, sepsis, necrotizing enterocolitis, bronchopulmonary dysplasia, patent ductus arteriosus and retinopathy of prematurity, but there were no significant differences in the incidence of complications between the two groups (P>0.05). This suggests that fluconazole for antifungal therapy in very low birth weight infants does not bring additional side effects and does not cause



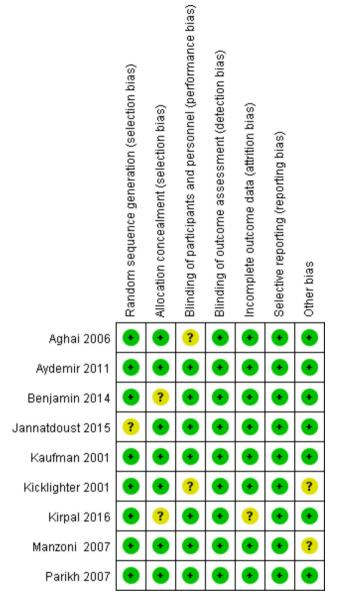


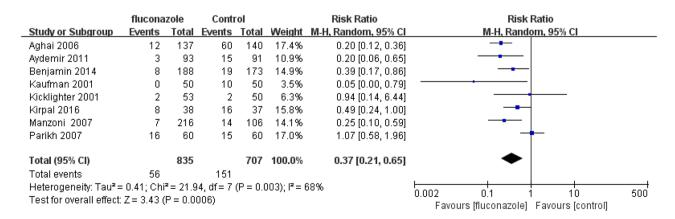
Fig. 3 Risk of bias summary

significant physical harm to the child. Detailed statistics of adverse reactions are shown in Table 2.

## Discussion

In recent years, with the development of neonatal intensive care and the increase of critical neonatal treatment rate, the incidence of IFI in NICU is increasing day by day [16]. Candidemia is the most common fungal infection in NICU, can colonize, invade, and spread in the absence of any clinical manifestations, and often progresses to septic shock, meningitis, and even renal failure, increasing child mortality [17]. Because the clinical manifestations of IFI are atypical, difficult to diagnose, and easy to cause nervous system damage after the occurrence of fungal infection, timely treatment even could not reduce the incidence of nervous system damage, so the prevention of neonatal fungal infection is the key [18, 19]. In 1998, Kicklighter et al. [7] firstly used fluconazole prophylactically in VLBWI and found that it reduced the rate of fungal colonization without adverse reactions such as liver function impairment. Since then, many RCT studies have been conducted in NICU all over the world, but the conclusions are not completely consistent among studies, and their efficacy and safety are inconclusive [20].

In this study, we analyzed RCT studies using fluconazole to prevent invasive fungal infections in very low birth weight infants, and the results showed that fluconazole for the prevention of invasive fungal infections in very low birth weight infants significantly reduced the incidence of IFI and fungal colonization rate, which was similar to the findings of Austin et al. [21] In addition, the use of fluconazole also significantly reduced inhospital mortality and fungal infection-related mortality in VLBWI, suggesting that the prophylactic use of fluconazole avoids the development of severe infections in VLBWI due to invasive fungal infections. Fluconazole is not used at the same dose and frequency in clinical practice, for example, 3 mg/kg and 6 mg/kg are currently used



	fluconazole Control		Risk Ratio		Risk Ratio		
Study or Subgroup	Events Total Events Total		Weight	M-H, Fixed, 95% Cl	M-H, Fixed, 95% Cl		
Aydemir 2011	10	93	39	91	23.9%	0.25 [0.13, 0.47]	<b>_</b>
Kaufman 2001	11	50	30	50	18.2%	0.37 [0.21, 0.65]	<b>_</b>
Kicklighter 2001	8	53	23	50	14.4%	0.33 [0.16, 0.66]	
Manzoni 2007	19	216	31	106	25.3%	0.30 [0.18, 0.51]	<b>_</b>
Parikh 2007	11	60	30	60	18.2%	0.37 [0.20, 0.66]	_ <b></b>
Total (95% CI)		472		357	100.0%	0.32 [0.24, 0.41]	◆
Total events	59		153				
Heterogeneity: Chi <sup>2</sup> =	1.06, df=	4 (P = 1	0.90); I <b>²</b> =	0%			
Test for overall effect: Z = 8.45 (P < 0.00001)							0.1 0.2 0.5 1 2 5 10 Favours [fluconazole] Favours [control]

Fig. 5 Forest plot based on fungal colonization rate

	flucona	zole	Conti	ol		Risk Ratio	Risk Ratio
Study or Subgroup	Events	Total	Events	Total	Weight	M-H, Fixed, 95% Cl	M-H, Fixed, 95% Cl
Aghai 2006	36	137	54	140	30.4%	0.68 [0.48, 0.97]	
Aydemir 2011	8	93	11	91	6.3%	0.71 [0.30, 1.69]	
Benjamin 2014	34	188	33	173	19.6%	0.95 [0.62, 1.46]	
Jannatdoust 2015	9	43	15	50	7.9%	0.70 [0.34, 1.43]	
Kaufman 2001	4	50	10	50	5.7%	0.40 [0.13, 1.19]	
Kicklighter 2001	5	53	10	50	5.9%	0.47 [0.17, 1.28]	
Kirpal 2016	7	38	12	37	6.9%	0.57 [0.25, 1.28]	
Manzoni 2007	18	216	10	106	7.6%	0.88 [0.42, 1.85]	
Parikh 2007	17	60	17	60	9.7%	1.00 [0.57, 1.77]	
Total (95% CI)		878		757	100.0%	0.75 [0.61, 0.91]	•
Total events	138		172				
Heterogeneity: Chi <sup>2</sup> = 5.19, df = 8 (P = 0.74); l <sup>2</sup> = 0%							
Test for overall effect:	•						0.1 0.2 0.5 1 2 5 10 Favours [fluconazole] Favours [control]

Fig. 6 Forest plot based on in-hospital mortality

	flucona	zole	Contr	ol		Risk Ratio	Risk Ratio
Study or Subgroup	Events	Total	Events	Total	Weight	M-H, Fixed, 95% Cl	M-H, Fixed, 95% Cl
Aydemir 2011	1	93	3	91	22.5%	0.33 [0.03, 3.08]	
Kirpal 2016	1	38	7	37	52.6%	0.14 [0.02, 1.08]	
Manzoni 2007	0	216	2	106	24.9%	0.10 [0.00, 2.04]	
Total (95% CI)		347		234	100.0%	0.17 [0.05, 0.64]	
Total events	2		12				
Heterogeneity: Chi <sup>2</sup> =	0.48, df=	2 (P = I	0.79); I <sup>z</sup> =	0%			
Test for overall effect	: Z = 2.61 (	(P = 0.0	09)				0.005 0.1 1 10 200 Favours (fluconazole) Favours (control)

Fig. 7 Forest plot based on fungal infection-related mortality

Adverse reactions	Control group	Experimental group	Hetero	geneity test	RR(95%CI)	р
	(cases/toal paitents)	(cases/toal paitents)	<b>I</b> <sup>2</sup> <b>P</b>		-	
Abnormal liver function	66/608	64/739	0	0.82	0.90(0.67~1.20)	0.46
Sepsis	207/420	242/547	6%	0.36	0.94(0.82~1.07)	0.36
Necrotizing enterocolitis	43/420	46/547	0	0.60	0.90(0.60~1.34)	0.60
Bronchopulmonary dysplasia	135/370	164/497	55%	0.11	0.99(0.84~1.17)	0.93
Patent ductus arteriosus	61/329	83/454	4%	0.35	1.03(0.75~1.42)	0.86
Retinopathy of prematurity	72/420	84/547	28%	0.24	0.91(0.64~1.29)	0.60

more frequently, and relevant studies have shown that both doses can significantly reduce the probability of IFI and mortality in VLBWI. There have also been reports on the use of fluconazole in dose studies, and Leonnart et al. [22] used three doses of 3 mg/kg, 4 mg/kg, and 6 mg/ kg to prevent the occurrence of IFI, and their findings showed that there was no significant difference between the three doses in preventing the occurrence of IFI, and the probability of adverse reactions increased with higher doses.

At present, there is still a lack of conclusion on the safety of prophylactic fluconazole. The results of this meta-analysis showed that prophylactic fluconazole may lead to adverse reactions in some very low birth weight infants, such as Abnormal liver function, Sepsis, etc. Prophylactic fluconazole may increase drug-drug interactions, such as those with theophylline and thiazide diuretics, and increase the risk of theophylline toxicity and renal impairment, but there was no significant difference from the control group, and no children included in the study withdrew from the study because they could not tolerate adverse reactions, indicating that prophylactic fluconazole did not significantly increase the incidence of adverse reactions [23, 24]. Fluconazole is used in antifungal therapy and may increase fungal resistance to fluconazole, and Sarvikivi et al. [25] found that Candida albicans susceptibility to fluconazole was significantly reduced after up to 10 years of fluconazole use in the NICU. In the literature included in this study, resistance studies with fluconazole use have been reported in individual publications, and their results suggest that fluconazole doses routinely used in clinical practice do not enhance fungal resistance, which may be related to different doses and frequencies of use.

## Limitations

Limitations of our study are as follows: firstly, the included studies came from multiple sites, and the fungal infection rate and medication methods of the children in each study were different, which may have an impact on the results; secondly, some included subjects in the literature were ultra-low birth weight infants, which may have an impact on the study of the incidence of complications and mortality, because the possibility of complications was greater in children with lower body weight; in addition, the time span of the included studies was large, and there may be differences in the treatment and outcome evaluation methods during different time periods, which may lead to some heterogeneity.

## Conclusions

The results of this study showed that fluconazole had a positive effect in preventing invasive fungal infections in very low birth weight infants and significantly reduced the infection rate and mortality. Although the application of fluconazole may lead to drug-related adverse reactions, none of them were serious and tolerable, indicating that fluconazole treatment has a good safety profile. Further large multicenter randomized controlled studies may be conducted to assess the exact treatment modalities and dose compliance of fluconazole in very low birth weight infants.

# Abbreviations

IFI	Invasive fungal infections
VLBWI	Very low birth weight infants
NICU	Neonatal intensive care units
RCT	Randomized controlled trials
SMD	Standardized mean difference
RR	Relative risk
CI	Confidence interval.

#### Supplementary Information

The online version contains supplementary material available at https://doi.org/10.1186/s13052-023-01460-5.

Supplementary Material 1

Supplementary Material 2

#### Acknowledgements

Not applicable.

#### Author contribution

JX and JZ selected the relevant studies and assessed the data. SZ contributed to the methodological framework. JX and SZ polished the manuscript. All authors read and approved the final version of the manuscript.

#### Funding

Not applicable.

#### Data availability

All data generated or analyzed during this study are included in this published manuscript.

#### Declarations

**Ethics approval and consent to participate** Not Applicable.

Consent for publication

#### Not Applicable.

#### **Competing interests**

The authors declare that they have no competing interests.

Received: 19 December 2022 / Accepted: 21 April 2023 Published online: 27 April 2023

#### References

- Bibi M, Murphy S, Benhamou RI, Rosenberg A, Ulman A, Bicanic T, Fridman M, Berman J. Combining colistin and Fluconazole synergistically increases fungal membrane permeability and antifungal cidality. ACS Infect Dis. 2021;7:377–89.
- Engbers AGJ, Flint RB, Voeller S, Reiss I, Liem KD, Alffenaar JC, Tibboel D, Simons S, Knibbe CAJ, Brüggemann RJ. Optimisation of fluconazole therapy

for the treatment of invasive candidiasis in preterm infants. Arch Dis Child. 2022;107:400–6.

- Ericson JE, Kaufman DA, Kicklighter SD, Bhatia J, Testoni D, Gao J, Smith PB, Prather KO, Benjamin DK. Fluconazole Prophylaxis for the Prevention of Candidiasis in premature infants: a Meta-analysis using patient-level data. Clin Infect Dis. 2016;63:604–10.
- Kim YK, Lee J, Oh J, Rhee SJ, Shin SH, Yoon SH, Lee S, Kim HS, Yu KS. Population Pharmacokinetic Study of Prophylactic Fluconazole in Preterm Infants for Prevention of Invasive Candidiasis. Antimicrob agents ch. 2019;63(6):e01960–18.
- Pana ZD, Roilides E, Warris A, Groll AH, Zaoutis T. Epidemiology of Invasive Fungal Disease in Children. J Pediatr Infect Dis Soc. 2017;6:3–s11.
- Momper JD, Capparelli EV, Wade KC, Kantak A, Dhanireddy R, Cummings JJ, Nedrelow JH, Hudak ML, Mundakel GT, Natarajan G, Gao J, Laughon M, Smith PB, Benjamin DK. Population Pharmacokinetics of Fluconazole in premature infants with birth weights less than 750 Grams. Antimicrob agents ch. 2016;60:5539–45.
- Kicklighter SD, Springer SC, Cox T, Hulsey TC, Turner RB. Fluconazole for prophylaxis against candidal rectal colonization in the very low birth weight infant. Pediatrics. 2001;107:293–8.
- Kaufman D, Boyle R, Hazen KC, Patrie JT, Robinson M, Donowitz LG. Fluconazole prophylaxis against fungal colonization and infection in preterm infants. New engl j med. 2001;345:1660–6.
- Parikh TB, Nanavati RN, Patankar CV, Rao S, Bisure K, Udani RH, Mehta P. Fluconazole prophylaxis against fungal colonization and invasive fungal infection in very low birth weight infants. Indian Pediatr. 2007;44:830–7.
- Aydemir C, Oguz SS, Dizdar EA, Akar M, Sarikabadayi YU, Saygan S, Erdeve O, Dilmen U. Randomised controlled trial of prophylactic fluconazole versus nystatin for the prevention of fungal colonisation and invasive fungal infection in very low birth weight infants. Archives of Disease in Childhood-Fetal and Neonatal Edition. 2011;96:F164–168.
- Manzoni P, Stolfi I, Pugni L, Decembrino L, Magnani C, Vetrano G, Tridapalli E, Corona G, Giovannozzi C, Farina D, Arisio R, Merletti F, Maule M, Mosca F, Pedicino R, Stronati M, Mostert M, Gomirato G. A multicenter, randomized trial of prophylactic fluconazole in preterm neonates. New Eng J Med. 2007;356:2483–95.
- Aghai ZH, Mudduluru M, Nakhla TA, Amendolia B, Longo D, Kemble N, Kaki S, Sutsko R, Saslow JG, Stahl GE. Fluconazole prophylaxis in extremely low birth weight infants: association with cholestasis. J Perinatol. 2006;26:550–5.
- 13. Benjamin DK, Hudak ML, Duara S, Randolph DA, Bidegain M, Mundakel GT, Natarajan G, Burchfield DJ, White RD, Shattuck KE, Neu N, Bendel CM, Kim MR, Finer NN, Stewart DL, Arrieta AC, Wade KC, Kaufman DA, Manzoni P, Prather KO, Testoni D, Berezny KY, Smith PB. Effect of fluconazole prophylaxis on candidiasis and mortality in premature infants: a randomized clinical trial. Jama-journal of the american medical association. 2014;311:1742–9.

- 14. Jannatdoust A, Imani V. The Effect of Prophylactic Intravenous Fluconazole on the clinical outcome of Preterm Infants during hospitalization. Int J Womens Health Reprod Sci. 2015;3:212–6.
- 15. Kirpal H, Gathwala G, Chaudhary U, Sharma D. Prophylactic fluconazole in very low birth weight infants admitted to neonatal intensive care unit: randomized controlled trial. J matern-fetal neo m. 2016;29:624–8.
- 16. Engbers AGJ, Flint RB, Voeller S, et al. Optimisation of fluconazole therapy for the treatment of invasive candidiasis in preterm infants. Arch Dis Child. 2022;107(4):400–6.
- Cleminson J, Austin N, McGuire W. Prophylactic systemic antifungal agents to prevent mortality and morbidity in very low birth weight infants. Cochrane Database Syst Rev. 2015(10): Cd003850.
- Aliaga S, Clark RH, Laughon M, Walsh TJ, Hope WW, Benjamin DK, Kaufman D, Arrieta A, Benjamin DK, Smith PB. Changes in the incidence of candidiasis in neonatal intensive care units. Pediatrics. 2014;133:236–42.
- Autmizguine J, Smith PB, Prather K, Bendel C, Natarajan G, Bidegain M, Kaufman DA, Burchfield DJ, Ross AS, Pandit P, Schell WA, Gao J, Benjamin DK. Effect of fluconazole prophylaxis on Candida fluconazole susceptibility in premature infants. J antimicrob chemoth. 2018;73:3482–7.
- Silva-Rios J, Camargos P, Correa L, et al. Prophylactic regimens with fluconazole for candidiasis in neonates under 1.500 g: a retrospective chart review of two cohorts. J Neonatal Perinatal Med. 2019;12(1):29–36.
- Austin N, McGuire W. Prophylactic systemic antifungal agents to prevent mortality and morbidity in very low birth weight infants. Cochrane Database Syst Rev. 2013(4): Cd003850.
- Leonart LP, Tonin FS, Ferreira VL, Tavares da Silva Penteado S, de Araújo Motta F, Pontarolo R. Fluconazole doses used for Prophylaxis of Invasive Fungal infection in neonatal intensive care units: A Network Meta-Analysis. J pediatrus. 2017;185:129–135e126.
- Zhang D, Xie D, He N, Wang X, Dong W, Lei X. Prophylactic use of Fluconazole in very premature infants. Front Pead. 2021;9:726769.
- Xia H, Wu H, Xia S, Zhu X, Chen C, Qiu G, Zhou W, Shi Y, Ma L, Sun J, Zhou X, Zhu J. Invasive candidiasis in preterm neonates in China: a retrospective study from 11 NICUS during 2009–2011. Pediatr Infect Dis J. 2014;33:106–9.
- Sarvikivi E, Lyytikäinen O, Soll DR, Pujol C, Pfaller MA, Richardson M, Koukila-Kähkölä P, Luukkainen P, Saxén H. Emergence of fluconazole resistance in a Candida parapsilosis strain that caused infections in a neonatal intensive care unit. J Clin Microbiol. 2005;43:2729–35.

## **Publisher's note**

Springer Nature remains neutral with regard to jurisdictional claims in published maps and institutional affiliations.